

Partner sign up guide – Local Offer

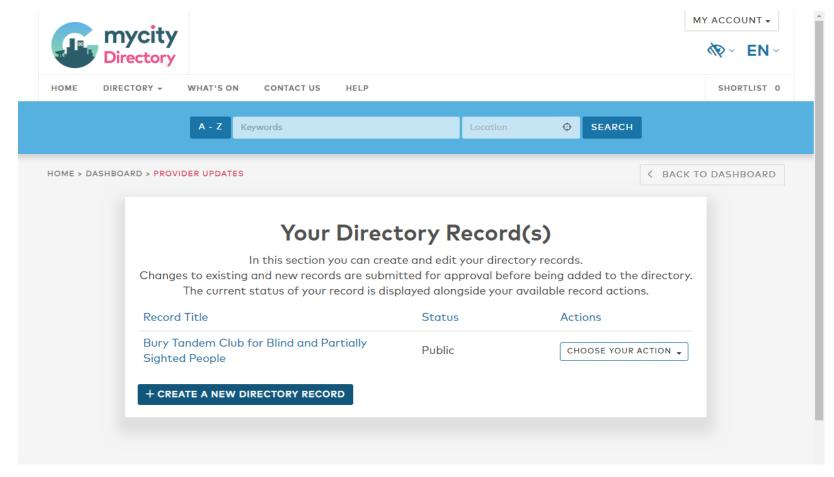


- 1. Click Sign Up and you will be presented with this screen.
- 2. Select Provider Updates

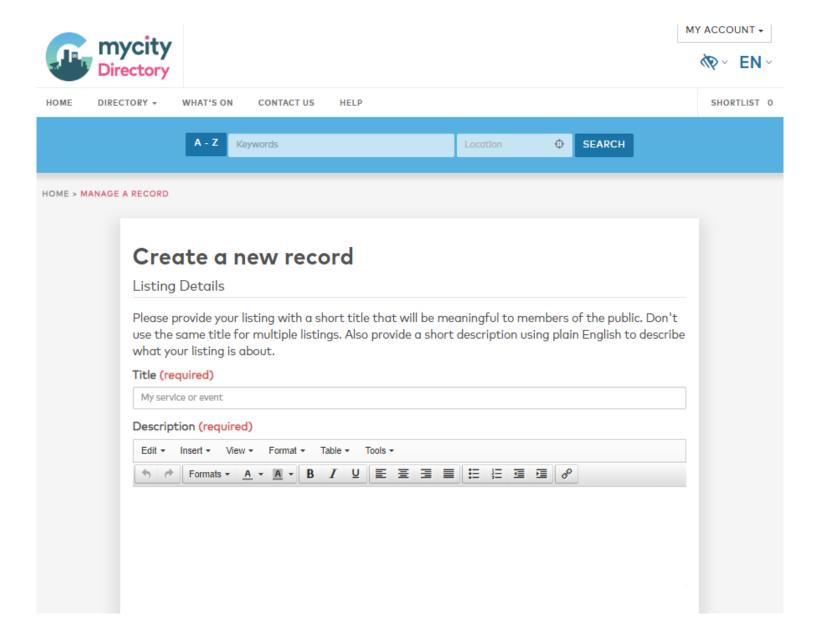


3. View existing records already associated with the your email address (as an existing provider) or Create a New Directory Record for

new record entry.



4. To create a new record, complete the details in the fields on screen with as much detail as necessary



5. Continue to complete the details in the fields on screen with as much detail as necessary and save

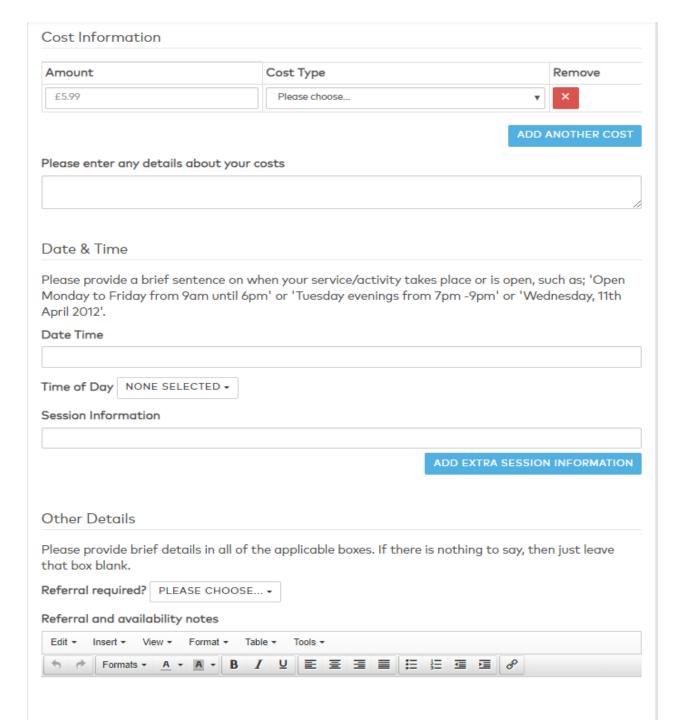
Please note that web addresses (URL) must be entered with the full https:// or http:// and not simply www.

Contact Details
Please give the details of who people should contact to find out more. You must provide at least a elephone number or email address. These contact details will be displayed on the website.
Contact Name
Contact Position
Contact Telephone
ADD ANOTHER CONTACT TELEPHONE
Contact Email
name@emall.com
URL Label
http://www.yoursite.com My service's website
Notes
Edit + Insert + View + Format + Table + Tools +
♦ ♦ Formats - A - A - B / U E E E E E E E E Ø

6. Enter the venue details ensuring the post code is completed.

Venue Details
Please provide a full address and postcode for your venue. It is particularly important that you provide the correct postcode as this will be used by the site in locating your venue for users
Venue Name
House name / number
Street
Village
Town / City
County
Venue Postcode
AA1 1AA
Please write any additional details about the venue
Edit - Insert - View - Format - Table - Tools -
→ → Formats → A → A → B I U E E E E E E E F

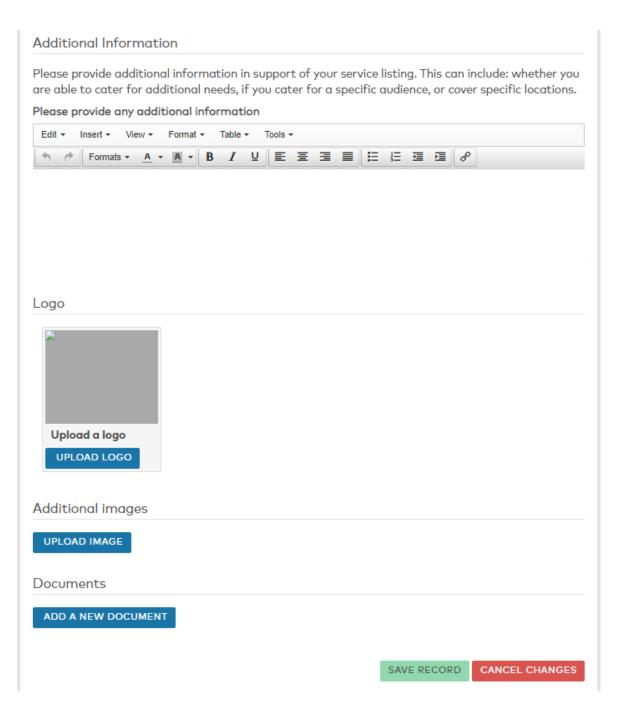
7. Enter any costs info, dates and times and any other relevant information. If your service requires a referral from another service please ensure this is specified.



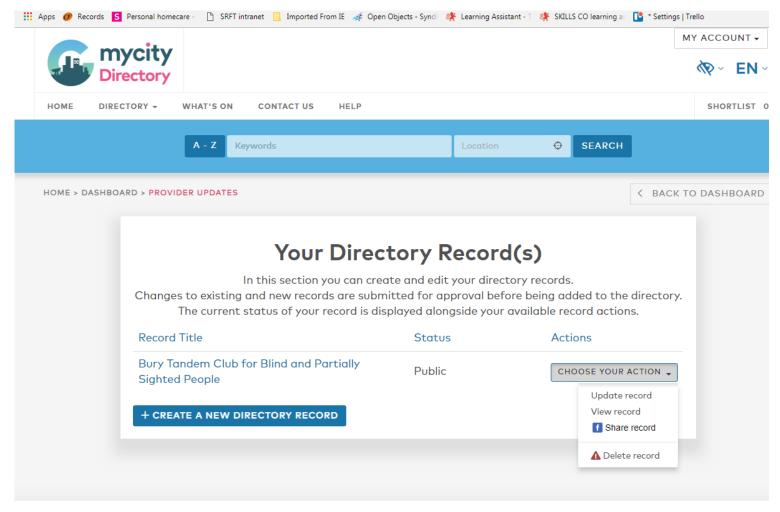
8. Enter any additional relevant information, upload a logo and any associated images.

Click to SAVE the record.

(If greyed out, please ensure that any web addresses include the full address i.e. http://www)



5. Choose Update record to amend existing records



4. To update a record, change the appropriate details in the fields on screen and save

Please note that web addresses must be entered with the full https:// or http:// and not simply www.

